Learning from Home July 2021

Structural Frame Analysis and Art Making

Lorraine Shemesh David Hockney


Task Checklist
☐ Artist Practice 1m: sketch, Lorraine Shemesh
☐ Artist Practice 10m: drawing, Lorraine Shemesh
☐ Artist Practice 30m: coloured picture, Lorraine Shemesh
☐ Artist Practice: 30 minutes, David Hockney drawing/painting
☐ Analyse the Artist work Lorraine Shemesh and David
Hockney using the Structural Frame: Elements and
Principles of Art.
☐Self guided: water, fruit and glass study

Quality:

Complete:

Task 1 - Artmaking: Start with a quick sketch - 1 minute https://lorraineshemesh.com/paperPools

Lorraine Shemesh



Task 1 - Artmaking - Then draw pencil on paper for 10 minutes https://lorraineshemesh.com/paperPools

Lorraine Shemesh




Lorraine Shemesh, *Bridge*, 2011, 22 x 37 in., graphite wash on mylar

ı	

Task 1 - Artmaking - Colour for 30 minutes with available: paint, ink, pencil, textra https://lorraineshemesh.com/paperPools

Lorraine Shemesh



Lorraine Shemesh, *Bridge*, 2012, 47 1/2 x 79 in., o/c, Private Collection

Task 1 - Analyse or interpret the composition of "*Bridge*", by Lorraine Shemesh through the Structural Frame. You need to complete 1 - 2 Full sentences to describe each element and principle of art. Write in the boxes.

Elements of Art	Principles of Art
Line	scale
Shape	proportion
Form	unity
Colour	variety

Complete:	Quality:
-----------	----------

Value	rhythm
Toyturo	mana
Texture	mass
Space	shape
	space

Complete:	Quality:
-----------	----------

balance
volume
perspective
depth
mass

Complete:	Quality:
o op.o.to.	a diamey.

Task 2 - Artmaking - Pencil on paper. Combine the 3 steps, sketch 1m > 10m > 30m https://www.hockney.com/works/paintings/70s

David Hockney



Portrait of an Artist (Pool with Two Figures), 1972. Pop Art Movement. (2.1m x 3m)

Task 2 - Analyse or interpret the composition of "Portrait of an Artist, Pool with two figures, 1972", by David Hockney through the Structural Frame. You need to complete 1 - 2 full sentences to describe each element and principle of art. Write in the boxes.

Elements of Art	Principles of Art
Line	scale
Shape	proportion
Form	unity
Colour	variety

Complete:	Quality:
-----------	----------

Value	rhythm
Texture	mass
Space	shape
	space
	balance

Complete:	Quality:
-----------	----------


Dauc I	pac	ae	1	•
--------	-----	----	---	---


volume
perspective
depth
mana
mass

Complete:	Quality:
•	•

Task 3 - Artmaking - Example photographs to inspire you

Water, Fruit and Glass









Water, Fruit and Glass

Take a photo of a piece of fruit in a class container of running water as per the example.
Try to capture the movement of the water. Place the image here.
Draw the image here

Quality:

Complete: